1.1 ProMinent: Innovations In Chemical Feed Technology

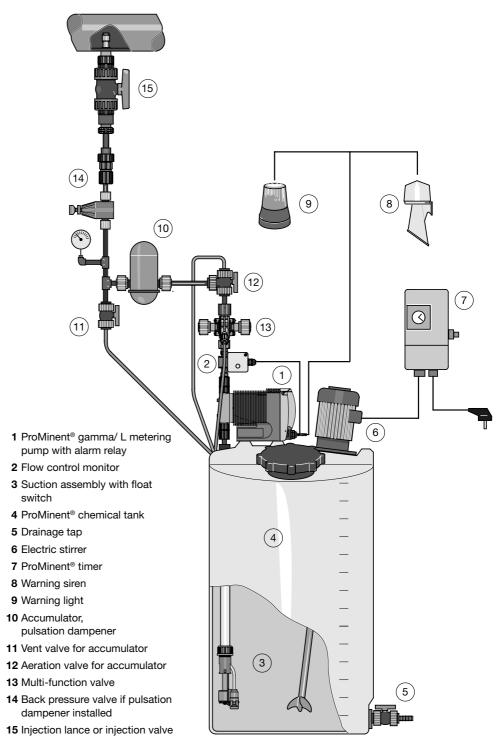
1.1.3

ProMinent® Dosing Station: Comprehensive Accessory Range Ensures Processing Safety

Note:

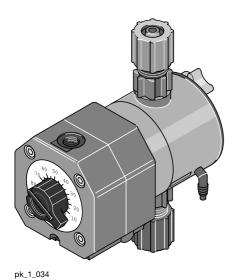
Excessive pressure can built up if solenoid metering pumps are used where a discharge line is blocked, or a line is closed off via a stop valve. In these conditions, therefore, we strongly advise the use of a multifunction valve (13).

When metering at atmospheric pressure the pump can achieve several times the stated feed rate. For this reason we recommend installing a multi-function valve (13).



pk_1_001_1

1.7.1 ProMinent® Pneumados Dosing Pumps



ProMinent® Pneumados is a newly developed pneumatically driven dosing pump operating in the capacity range of max. 0.9-15 l/h at a max. back pressure of 16-1.5 bar.

The Pneumados consists of a one way pneumatically driven power end and gamma/ 4 dosing pump liquid ends type 1601-0215. The pump capacity can be varied between 100-10 % by adjusting the stroke length and stroking rate. Externally activated electromagnetic or pneumatically actuated air valves allow frequency adjustment up to 120 dosing strokes/min. The dosing stroke is produced by compressed air, the suction stroke by a return spring. The compressed air requirement is approx. 25 l/min. at 6 bar. It may contain oil, or be oil filtered, oil filtered is preferred.

The Pneumados is very simple to set. The only requirement is compressed air matched to the stroking rate. The required ancillary equipment, such as pneumatic solenoid valve, electrical and pneumatic timers and connector parts are supplied to order.

Typical applications of ProMinent® Pneumados:

Handling foodstuffs

- Dosing and spraying foodstuffs with flavourings

Coating processes

- Dosing coagulants

Agriculture

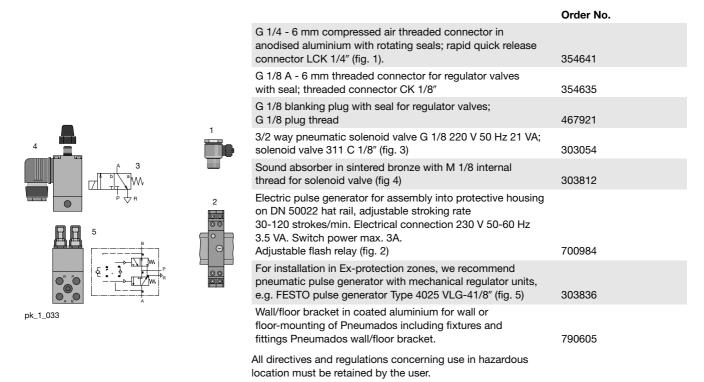
- Dosing of fertilisers and minerals

Car wash plant

 Dosing of cleaning agents, shampoos, brighteners, wax, drying agents and for treatment of recycling water with flocculants, pH correctors, de-foaming agents and de-emulsifiers.

In all systems with central controllers (e.g. PLC) and compressed air supply.

Pneumatic Ancillary Equipment



1.1.2004

Technical Data									
	Max. Pump Capacity at Maximum Back Pressure			Max. Pump Capacity at Medium Back Pressure			Connector Sizes Outer Ø x Inner Ø	Suction Lift	Shipping Weight PP, NP, TT-SS
Pump type Pneumados PND a	bar	l/h	ml/stroke	bar	l/h	ml/stroke	mm	m WG	kg
1601	16	0.90	0.125	8	1.17	0.16	6 x 4	6	1.0 - 1.7
1201	12	1.55	0.215	6	1.80	0.25	6 x 4	6	1.0 - 1.7
0703	7	3.40	0.47	3.5	3.67	0.51	6 x 4	3	1.0 - 1.7
1002	10	2.09	0.29	5	2.81	0.39	8 x 5	6	1.2 - 2.4
0308	3	7.78	1.08	1.5	8.50	1.18	8 x 5	6	1.2 - 2.4
0215	1.5	14.80	2.05	1	15.80	2.20	12 x 9	1.5	1.4 - 3.0
Pneumados for highly viscous media									
1002	10	2.09	0.29	5	2.81	0.39	DN 10	-	1.7

Filtered compressed air 6 bar ± 10 %, air requirement 25 l/min. Impulse length 250 ms.

Max. Stroking rate 120 strokes per min.

Connectors			
PP, NP, and TT	6, 8 and 12 mm	hose sleeve with clamping ring fitting	
SS1 stainless steel	6, 8 and 12 mm	swagelok screw fitting system	
SK1 stainless steel	6 mm	capillary connector 1/8" (3.2 mm)	
SS2 stainless steel	6, 8 and 12 mm	internal thread 1/4" NPT	
PP4	DN 10	hose sleeve d 16 - DN 10	

Materials in Contact with Chemicals							
	Liquid End	Suction/Discharge	Seals	Balls	Balls		
		Connector		(Connector 6 - 12 mm)	(DN 10 Connector)		
PP1	Polypropylene	Polypropylene	EPDM	ceramic	-		
PP2	Polypropylene	Polypropylene	FPM A (Viton® A)	ceramic	-		
PP4*	Polypropylene	Polypropylene	EPDM	-	ceramic		
NP1	Acrylic	PVC	FPM A (Viton® A)	ceramic	-		
TT1	PTFE with carbon	PTFE with carbon	PTFE	ceramic	-		
SS	stainless steel	stainless steel	PTFE	ceramic	-		
	no. 1.4404	no. 1.4404					

^{*} PP4 with Hastelloy C valve springs.

DEVELOPAN® Pump diaphragms with PTFE coating.

Viton® is a registered trademark of DuPont Dow Elastomers.

Reproducible metering accuracy ± 2 % when correctly installed, refer to operating instructions manual. Permitted ambient temperature -10 °C to +50 °C.

34 1.1.2004

1.7.2	lden	tco	de	Ord	leri	na S	ystem For Pneumados				
PNDa						ion					
	1601 1201 0703	Pum	p type acity: 1	e: 0 b 2 b		90 l/h 55 l/h					
	1002 0308 0215	10 bar; 2.09 l/h 3 bar; 7.78 l/h									
		PP1 PP2 PP4 NP1 TT1 SS1 SS2	Poly Poly Poly Acry PTFI Stair	propy propy propy lic wi E with	rlene w rlene H th FPM carbo steel, r	rith EPI rith FPN IV with I A (Vito on with no. 1.44	M O-ring I A (Viton® A) O-ring EPDM O-ring, 1002 only n® A) O-ring PTFE seal 04, PTFE seal 4" NPT thread				
			0	No	ve spri spring h 2 val	S	gs, 1.4571, 0.1 bar				
				0	Нус	draulic ndard a	connections: ccording to technical data				
					0		ion: nan labels sh labels				
						0	Power connector: G 1/4 Controller type:				
							0 Standard				
							Viton® is a registered trademark	of DuPont			
							Dow Elastomers.				
PNDa	1601	PP1	0	0	0	0	0				

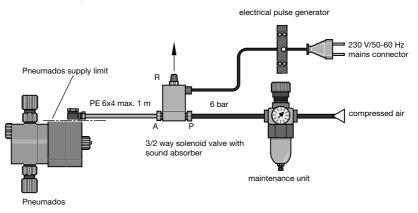
1.1.2004 35

1.7.3 Sample Order For Ancillary Equipment

	Order No.					
1 x PVC foot valve with filter and \varnothing 6 back pressure ball	924557					
1 x PVC dosing valve with \emptyset 6 - R 1/2 ball check valve	924680					
5 m suction and discharge pipe						
as compressed air line, PE 6 x 4 mm	037205					
1 x compressed air connector for Pneumados						
G 1/4 - 6 mm quick release connector LCK 1/4"	354641					
1 x Pneumados wall/floor bracket	790605					
For electrical controller						
1 x 3/2 way solenoid valve 311C 1/8", 220 V	303054					
2 x 1/8" threaded connector	354635					
1 x 1/8" sound absorber	303812					
1 x 230 V electric pulse generator	700984					
For pneumatic controller						
1 x pneumatic pulse generator	303836					
2 x 1/8" unions	354635					
1 x 1/8" blanking plug	467921					

Electrical/Pneumatic controller

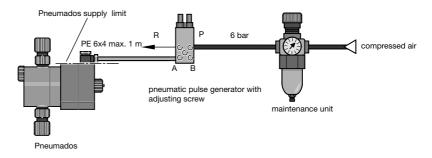
Schematic diagram



pk_1_035

Pneumatic controller

Schematic diagram



pk_1_036

36 1.1.2004